
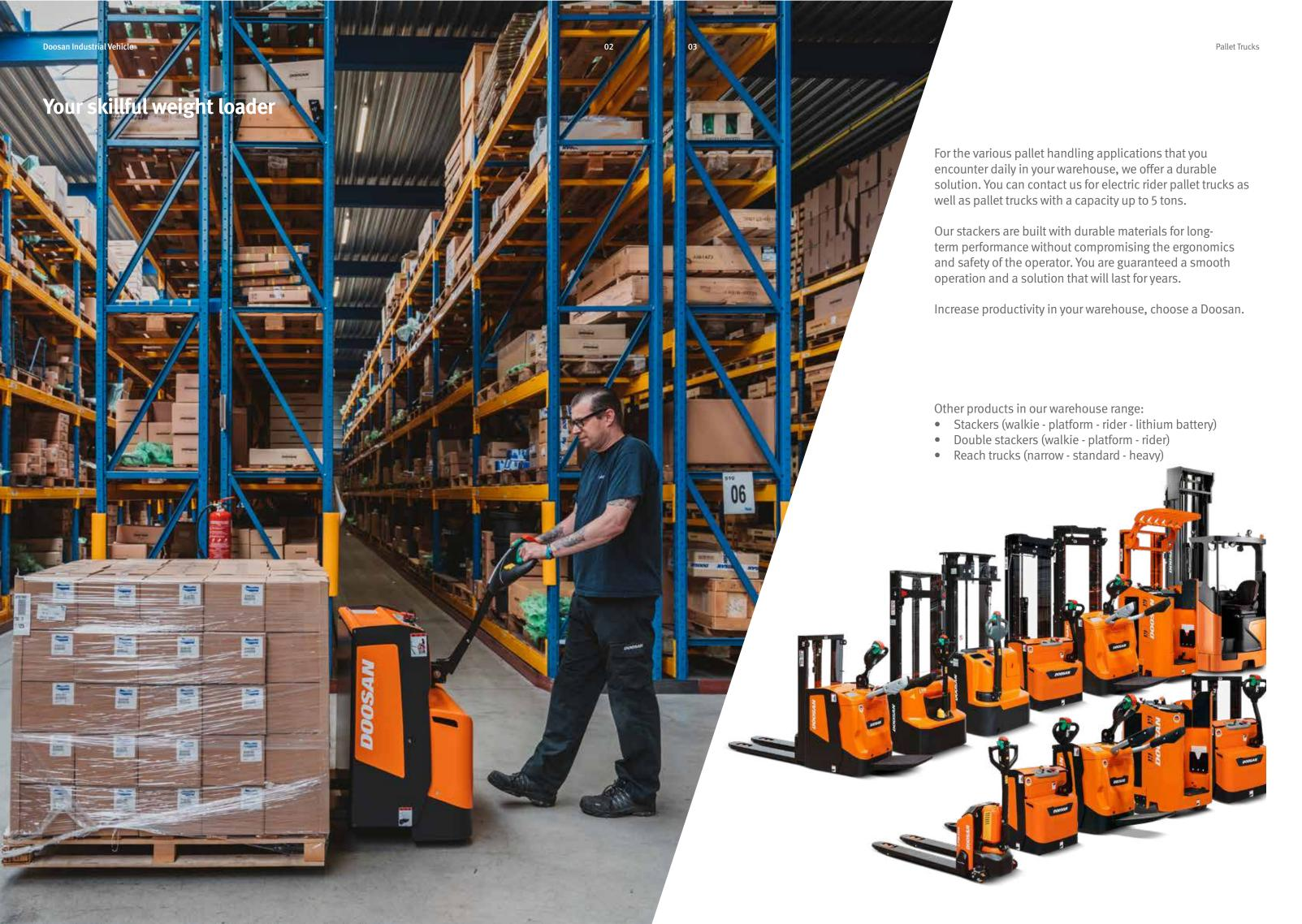


BPL18/20S-7, BPM20S-7, BPR20S-7, BPM40/50S-5, BPW20S-5

# **PALLET TRUCKS**

Walkie - Platform - Riders





# **Product range**





# **BPL18/20S-7**

1,800 /2,000 kg 120 mm

Å 660 mm

Pedestrian

Off-Set Drive Unit



### **BPM20S-7**

**a** 2,000 kg

120 mm

660 mm

Pedestrian Centre Drive Unit

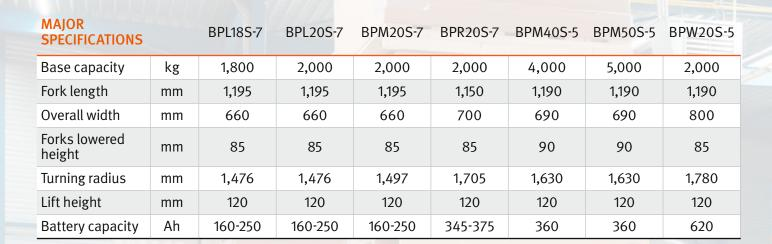


# **BPR20S-7**

**2,000** kg 120 mm

<sup>1</sup> 700 mm

Ride-on Platform, Centre Drive Unit





# BPM40/50S-5

**a** 4,000 /5,000 kg 120 mm

Å 690 mm

Pedestrian Centre Drive Unit




## **BPW20S-5**

**a** 2,000 kg

115 mm

å 800 mm Stand-in







### Tiller control

Ergonomically designed to suit both left or right handed operators, the tiller arm features dual butterfly switches.



## Override upright tiller arm lock

The override button allows the operator to drive the machine with the tiller arm in an upright position.



#### **Robust construction**

Our heavy duty construction utilizes a metal top cover and thick plastic (or optional metal) covers, ensuring minimal damage, thus lowering lifetime costs. This low total cost of ownership makes our warehouse range perfect for even the toughest applications.



#### **Clear instrumentation**

Easy-to-read instrument panel, displays all key truck parameters and settings.



#### **AC Power**

Fully programmable performance parameters enable total customization of acceleration, top speed and braking.



#### **Emergency stop**

Large button with 'push away' safety function, safeguarding users when operating the pallet truck.

# Easy pallet entry/exit

Contoured fork design and tandem load wheels allow easy entry and exit of palletised loads.




### Compact design

Compact and stable chassis for maximum manoeuvrability, even in the tightest of spaces.

Operation of the pallet truck can be done safely and comfortably.





# **Standard features and optional extras**


PRODUCTIVITY	BPL18/20S-7	BPM20S-7	BPR20S-7	BPM40/50S-5	BPW20S-5
Display to monitor energy and machine status					
Mechanical steering					
Electrical steering, incl. speed reduction while cornering					
Tandem load wheels					
Battery Roll-in/Roll-out system					
Integrated charger 24V/30A					
Integrated charger 24V/40A					
Cold store version (down to -30°C)					
Special frame coating					
Final painting					
Stainless steel axles and bolts					
Greasable cross-bearings with special lubricant (down to -30°C)					
Special hydraulic oil (down to -30°C)					
Magnetic brake heating system					

<sup>\*</sup> not necessary to order with electrical steering

#### BPM40/50S-5 BPL18/205-7 BPW20S-5 BPM20S-7 BPR20S-7 BPL18/205-7 RELIABILITY **SAFETY FORKS** Stainless steel axles and bolts 980 / 520 mm Pin code access 980 /680 mm Turtle speed switch Steel cover 1,150 / 520 mm Vulkollan™ drive wheel with tread Load Backrest 1,400 mm 1,150 / 680 mm Drive wheel PEVOSOFT™ Load Backrest 1,700 mm 1,190 / 580 mm Support wheel with double roller Speed reduction kit for cornering 1,190 / 680 mm Encapsulated brake 1,195 / 520 mm 1,195 / 680 mm 2,390 / 540 mm Standard Option

# **Cold store protection OPTION**

Most of our machines can be used in freezers up to -30°C. The trucks are equipped with a special frame coating, stainless steel axles and bolts, greasable crossbearings with a special lubricant, special hydraulic oil and a magnetic brake heating system.



Additional safety and security is provided through a pin code access, protects the machine from unauthorised use.



# Speed reduction kit for OPTION cornering

The BPR20S-7 reduces speed when cornering. The machine is adjustable according to your preferences, to increase operator comfort and safety.



Pallet Trucks

<sup>\*\*</sup> only for electrical steering





- Production Subsidiary
- Sales Subsidiary
- Parts Depot Center

Pallettrucks211015V1EN (October 2021)



Doosan Industrial Vehicle Europe nv

Europark-Noord 36A 9100 Sint-Niklaas Belgium

Tel.: +32 3 760 09 87 Fax: +32 3 760 09 89 Website: www.doosan-iv.eu

Authorized Dealer			